NPR450

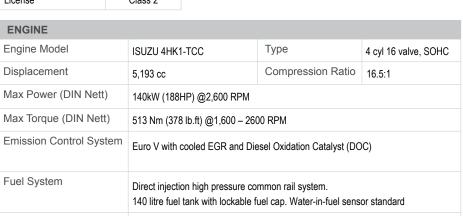


4x2 Tipper



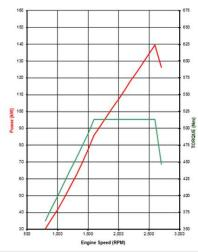
MODEL	NPR450
GVM (kg)	7,500
GCM (kg)	11,000
Max Power (kW)	140
Wheelbase (mm	3365
License	Class 2

Air Intake System



Electronically controlled variable nozzle turbocharger with air-to-air intercooler.





CLUTCH		PERFORMANCE			
Standard:	J. 1. 1. 1. 1. 1. 1. 1. 1. 1. 1. 1. 1. 1.	Est Engine RPM @90km/h :2040, (AMT) 2146	Speed Limit:	Customisable	
	vacuum assisted	Low Speed Gradeability @ GVM (lowest forward gear, no w	47-68%		

		===			
TRANSMISSION		AXLES			
Manual:	ISUZU MZZ-6F 6 spd manual, synchromesh on 1st to 6th	Front	Isuzu F031, Elliot reverse I-beam: 3,100Kgs capacity		
		Rear	Isuzu R066/ Full floating banjo type housing 6,600Kg capacity		
Ratios (:1)	1st 6.369, 2nd 3.767 3rd 1.966, 4th 1.355, 5th 1.000,	Ratio:	3.909 & 4.1 for AMT Transmission		
,	6th 0.782, Rev 6.369	WHEELS AN	D TYRES		
AMT (optional)	ISUZU MZZ-6F 6-Speed Automated Manual (AMT) full automatic and	17.5 x 6.0 x 127mm 6-stud steel wheel rims			
	sequential manual shift modes	Front axle: 215/75R17.5 124/122M			
PTO:	Provision on LHS of transmission case, countershaft driven & with wiring harness provided	Rear axle: 21	Rear axle: 215/75R17.5 124/122M		
		Silver painted wheel rims and frame mounted spare wheel			

CHASSIS			
Suspension	Chassis	Brakes	Electrical & Steering
Front Suspension Single stage alloy taper-leaf Double acting shock absorber Stabiliser bar Rear Suspension multi-leaf Main Spring, taper-leaf helper spring Double acting shock absorbers with stabiliser bar	Cold riveted ladder frame & side members, rivet-less top flange JSH440 weldable steel Rail dimensions (mm)216 x70x6 Frame width (mm) 850	Auto adjusting front & rear disc with hydraulic dual circuit control, vacuum assisted with Electronic Brake Distribution (EBD) ABS and ASR (traction control) Hill Start Aid (except AMT) Front disc diameter 310 x 42mm Rear disc diameter 310 x 42mm 203mm diameter drum park brake on rear of transmission	Electrical: • 24 volt negative earth system • 90-amp alternator • Batteries - 2 x 80D26L 80Ah, 630CCA. Steering: • Power assisted recirculating ball steering. • Gear ratio: 20.9:1 • Turns lock to lock: 5.4 • Maximum angle: 43° (inside wheel) / 33° (outside wheel)

NPR450



4x2 Tipper

June19

CAB AND INTERIOR

Cab Exterior

- All steel construction, high tensile steel on cab under-frame and side impact beam reinforcement
- Cab is fully compliant with ECE-R29 crash tests
- · Manual cab tilt to 45° with torsion bar assistance
- · Liquid filled front and rear cab mounts
- Heavy duty non-slip cab entry steps
- 90° opening doors
- · Cab mounted main mirrors on front of cab
- Halogen multi-reflector headlamps with integral front turn signals
- · Additional door mounted turn signals
- Polycarbonate front bumper with steel frame
- Combined brake/turn/reverse/marker lamps
- · Registration plate lamps
- · Reverse alarm buzzer standard

Tipper body:

- · All-steel body with drop sides, auto release tailgate
- Auto release body lock-down hook
- · Shovel rack, rope rails, non-slip side steps
- · 20 second lift and lower time
- 3.0m³ bin volume
- · Deck plate 3mm thick, all sides 2.3mm thick

Cab Interior

- Contoured adjustable driver's bucket seat with mechanical suspension rated to 130 kg
- 3-point seatbelts in all outboard seating positions. Driver and outboard front passenger seatbelts fitted with pretensioner. Centre seat lap belt
- Air bag for both outer seats.
- · SRS including air bag for driver and passenger
- · Door and pillar entry assist grips both sides
- · Lined interior, padded roof lining & vinyl floor covers
- RH and LH overhead storage shelf
- Height/reach adj steering column, soft-feel urethane steering wheel with audio controls
- · Electric windows
- · Central locking with keyless entry & immobiliser
- · Twin cup holders, 24V cigarette lighter
- Integrated air conditioning with 4 speed fan
- · Door mounted storage pockets
- Fluorescent interior light
- · Spare DIN sized communications compartment
- Multimedia unit with 6.2" LCD touch screen. Android OS. DAB+ digital radio, integrated Bluetooth with voice recognition. Inbuilt media viewer.
 Internet radio via smartphone. 32GB file storage. USB & auxilliary inputs.
- OPTIONS: (full details from your Isuzu dealer). Telematics. Supports up to five camera inputs, one digital camera, reversing sensors, tyre pressure monitoring.
 - ADAS (Advanced Driver Assistance System). Wireless phone charger for QI enabled phones.

Instruments and Controls

- Speedometer with digital odometer, tachometer, integrated duel trip meter, engine coolant temperature, fuel level gauge.
- Two-speed wipers with intermittent wipe mode
- · Key operated engine start/stop, steering lock
- HSA slow/fast engagement control with on/off switch (except AMT), ASR on/off switch
- AMT: slow/fast clutch engagement control, 1st gear selection, economy mode
- LH combination stalk: Windscreen wipers, washers & exhaust brake
- RH combination stalk: Indicators, light switch & headlamp dip switch, cruise control, (AMT only)
- Warning lamps: Check engine, oil pressure, ABS, SRS, alternator charge, service brake, park brake on, seat-belt, AMT check Indicator lamps – HSA (except AMT), warm-up system, high beam, 1st gear start, turn signals
- AMT model: Multi-information display. Shows service interval, instantaneous & average fuel consumption, hour meter, voltmeter, time/day/date & includes 40-120 km/h adjustable vehicle, speed warning.

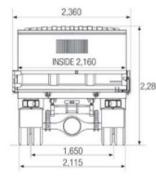
WEIGHTS (KG)								
Model Codes Models	Madala	Ratings*		Loading Limits (at ground)*		Chassis Cab Tare Mass**		
	GVM	GCM	Front	Rear	Front	Rear	Total	
NP3018	NPR450 Tipper	7500	11000	3100	6400	1976	1672	3648
NP3118	NPR450 Tipper AMT	7500	11000	3100	6400	1976	1672	3648

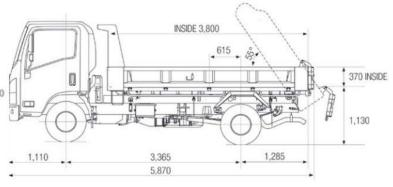
^{*} Vehicle ratings and front and rear mass limits are subject to regulatory requirements – Consult your dealer to select a specific vehicle to suit your requirements

** Chassis cab as supplied from the factory including 10 litres of fuel

Turning circle (kerb to kerb) 12.4m







WARRANTY

Full vehicle warranty: 36 months or 100,000 kilometres whichever occurs first All warranty is subject to terms and conditions as detailed in the Owner's Manual Service and Warranty Supplement

A policy of continuous improvement means that these specifications are subject to change without notice. Contact a Isuzu dealer or visit Isuzu.co.nz to confirm specifications. Images of vehicles are representative only and may differ from the actual vehicle.